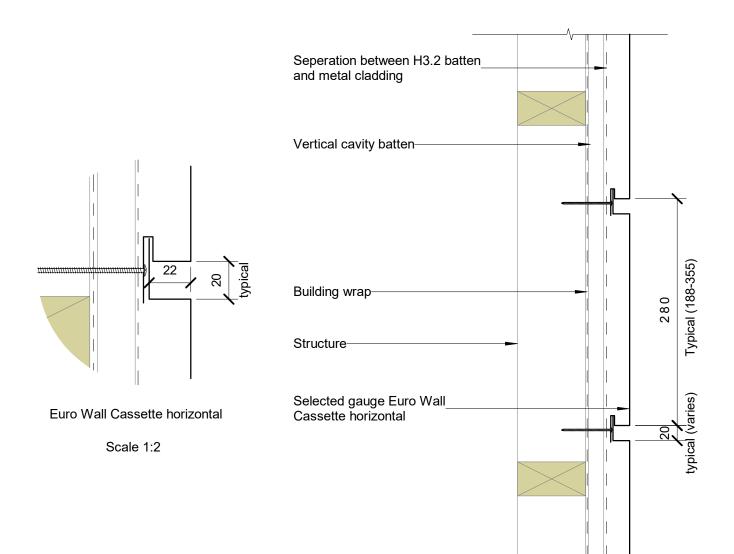
DISCLAIMER: All details provided for indicative purposes only. The Designer should be familiar with and refer to NZ Metal Roofing Manufacturer's Code of Practice and NZ Building Code E2/AS1 to verify the methodology from which these details have been modeled from. Details of the supporting substructure are indicative only, as such should be verified with each specific situation and is the responsibility of the Designer.



Scale 1:5

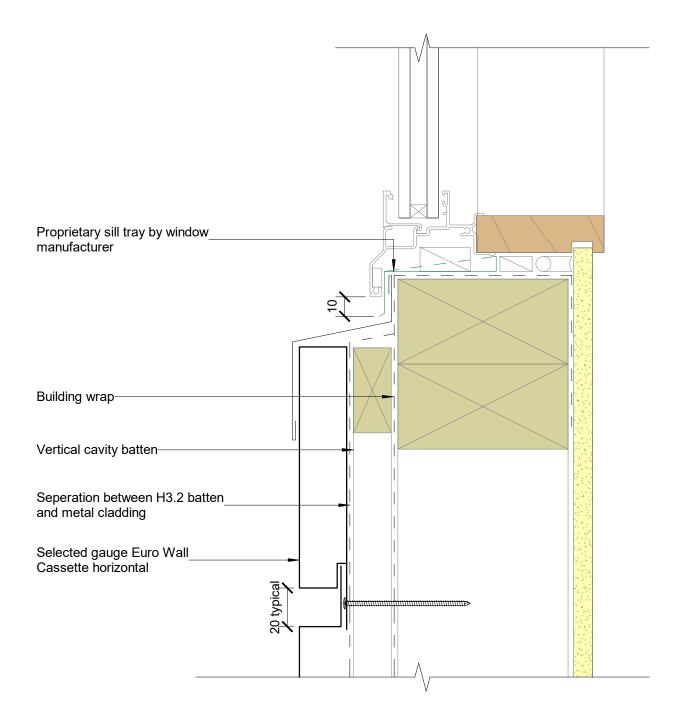
© 2020 Metal Design Solutions Ltd. Use figured dimensions in preference to scale. All dimensions to be checked and verified on site



All Dimensions are to be site checked before construction and installation



DISCLAIMER: All details provided for indicative purposes only. The Designer should be familiar with and refer to NZ Metal Roofing Manufacturer's Code of Practice and NZ Building Code E2/AS1 to verify the methodology from which these details have been modeled from. Details of the supporting substructure are indicative only, as such should be verified with each specific situation and is the responsibility of the Designer.

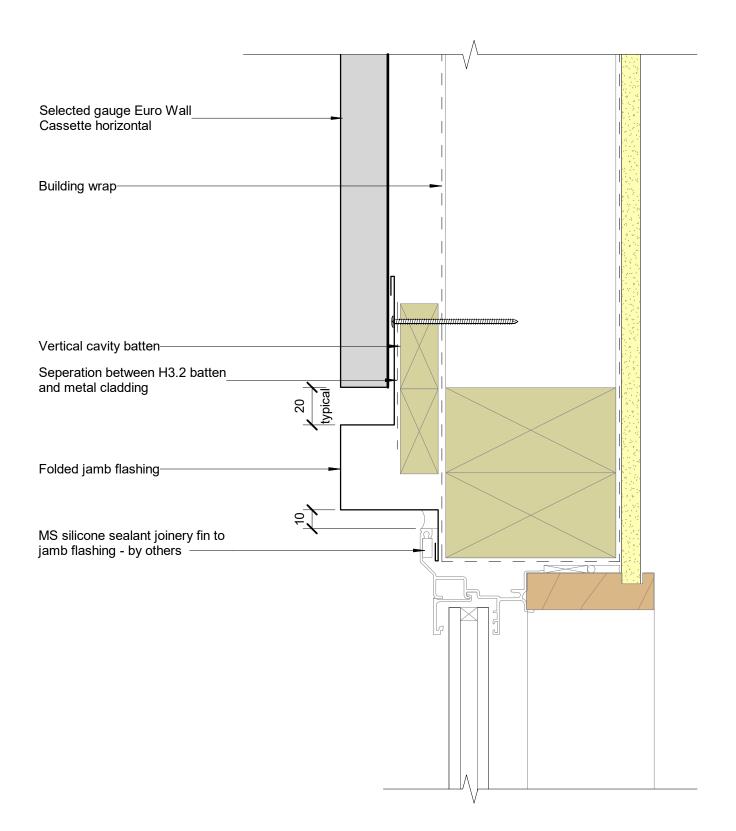


© 2020 Metal Design Solutions Ltd. Use figured dimensions in preference to scale. All dimensions to be checked and verified on site



All Dimensions are to be site checked before construction and installation

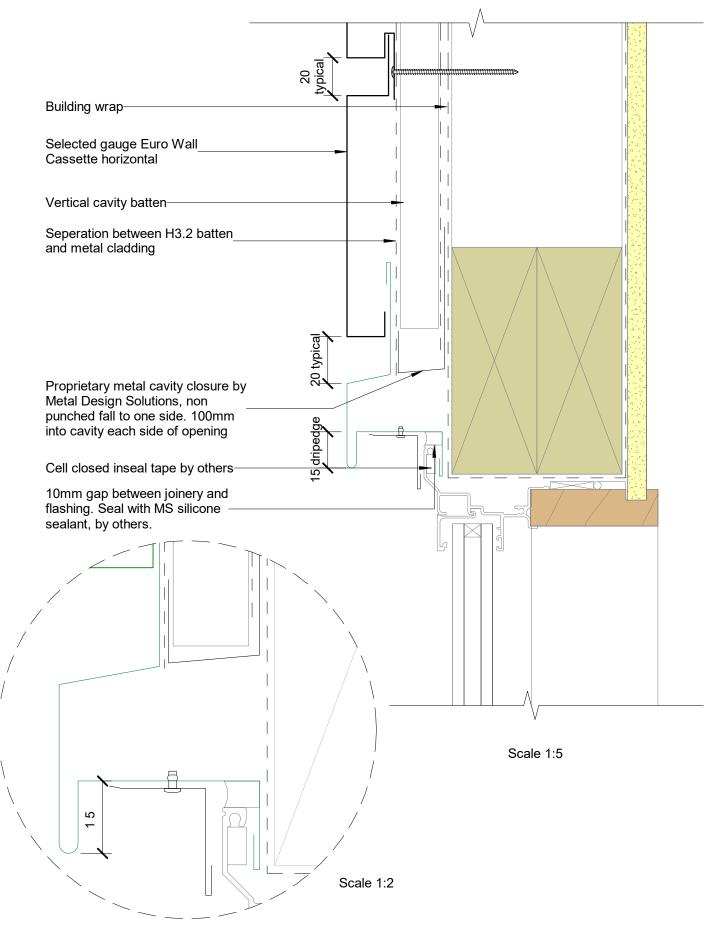






All Dimensions are to be site checked before construction and installation







All Dimensions are to be site checked before construction and installation



DISCLAIMER: All details provided for indicative purposes only. The Designer should be familiar with and refer to NZ Metal Roofing Manufacturer's Code of Practice and NZ Building Code E2/AS1 to verify the methodology from which these details have been modeled from. Details of the supporting substructure are indicative only, as such should be verified with each specific situation and is the responsibility of the Designer.



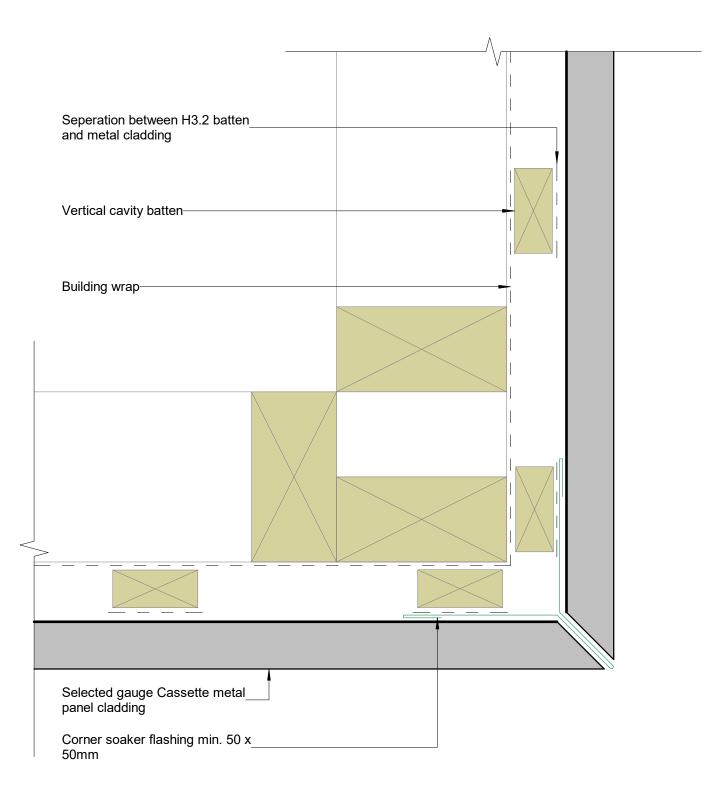
© 2020 Metal Design Solutions Ltd. Use figured dimensions in preference to scale. All dimensions to be checked and verified on site



All Dimensions are to be site checked before construction and installation

Scale: 1 : 2 File: mds\_details.rvt Issue: 1.1 Date: September 2020 Reference



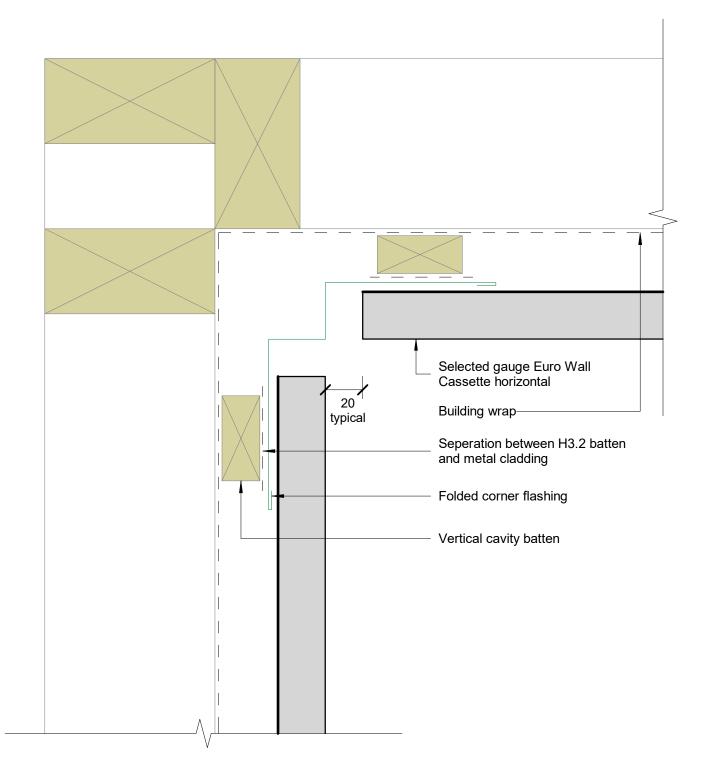




All Dimensions are to be site checked before construction and installation

Scale: 1 : 2 File: mds\_details.rvt Issue: 1.1 Date: September 2020 Reference

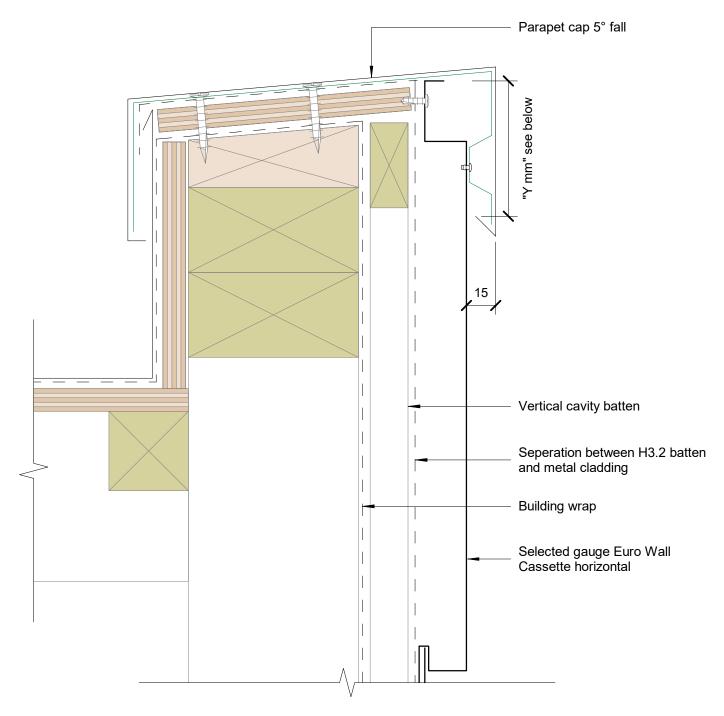






All Dimensions are to be site checked before construction and installation





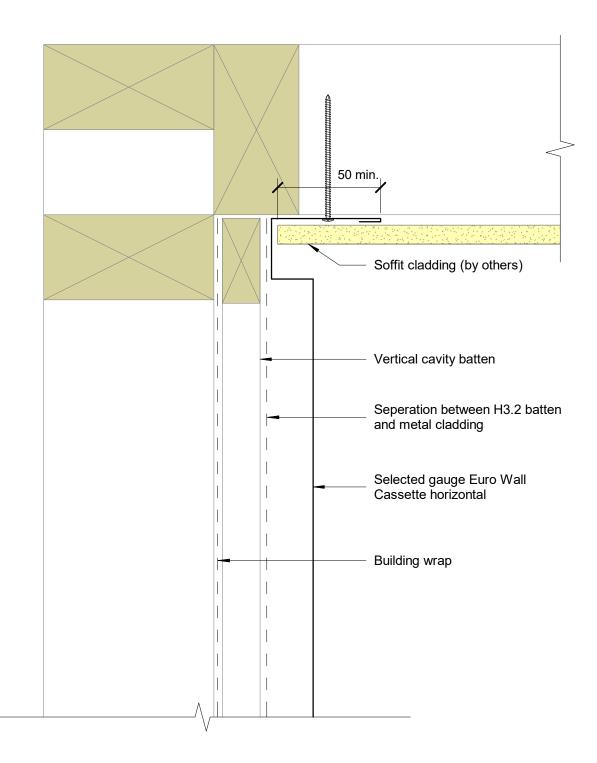
Parapet Typical (Y mm): excluding drip edge:

- 50mm in situation 1: Low, Medium and High wind zones
- 70mm in situation 2: Very High, Low, Medium and High wind zones
- 90mm in situation 3: Extra High wind zones



All Dimensions are to be site checked before construction and installation

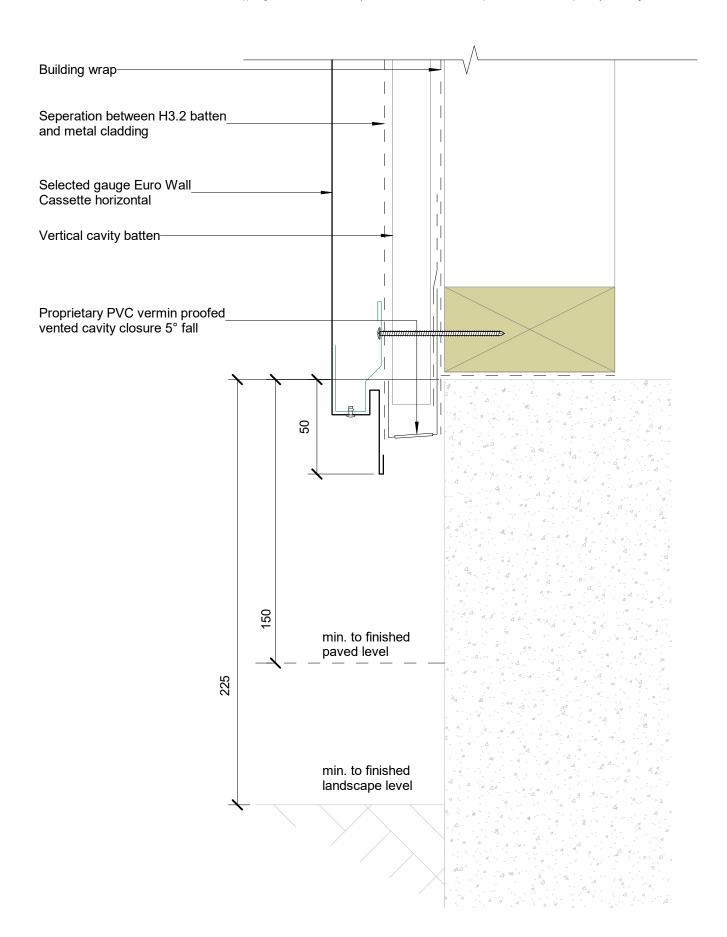






All Dimensions are to be site checked before construction and installation





Euro Wall Cassette (Horizontal)

Base of Wall



All Dimensions are to be site checked before construction and installation

File: mds\_details.rvt Scale: 1:2 Issue: 1.1 Date: September 2020 Reference

