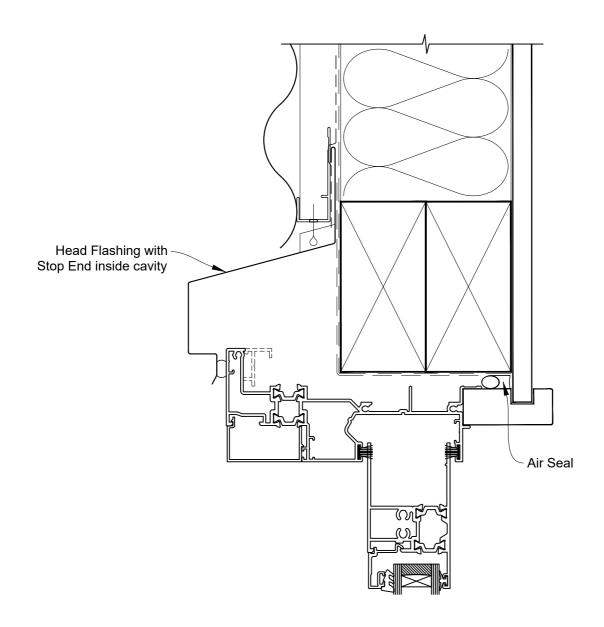


INSTALLATION DETAIL - RESIDENTIAL THERMAL HEART SLIDING WINDOW ON PROFILE METAL CAVITY CONSTRUCTION

Date: 01.04.22 Scale: 1:2 CAD Ref.: TRSWPM-CH

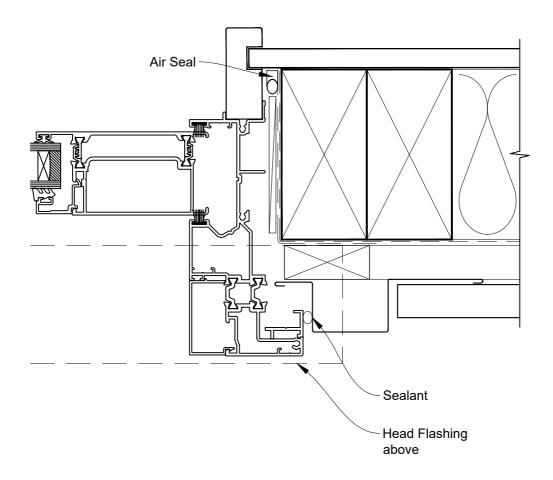






INSTALLATION DETAIL - RESIDENTIAL THERMAL HEART SLIDING WINDOW ON PROFILE METAL CAVITY CONSTRUCTION

Date: 01.04.22 Scale: 1:2 CAD Ref.: TRSWPM-CJ

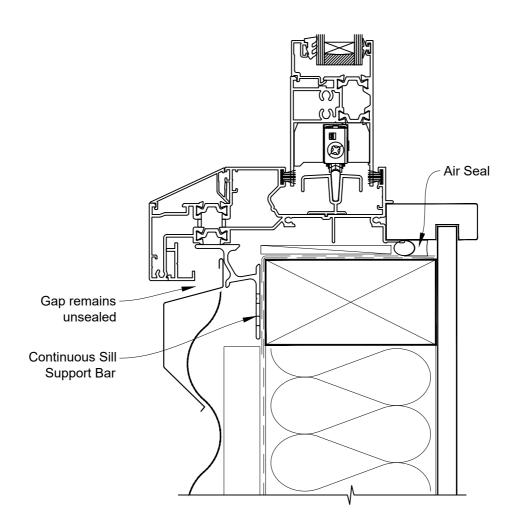






INSTALLATION DETAIL - RESIDENTIAL THERMAL HEART SLIDING WINDOW ON PROFILE METAL CAVITY CONSTRUCTION

Date: 01.04.22 Scale: 1:2 CAD Ref.: TRSWPM-CS

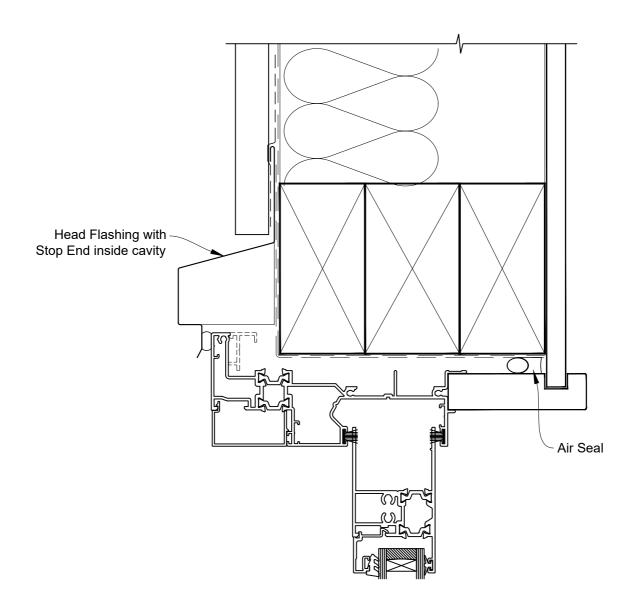






INSTALLATION DETAIL - RESIDENTIAL THERMAL HEART SLIDING WINDOW ON BOARD & BATTEN DIRECT FIXED CLADDING

Date: 01.04.22 Scale: 1:2 CAD Ref.: TRSWPM-DH

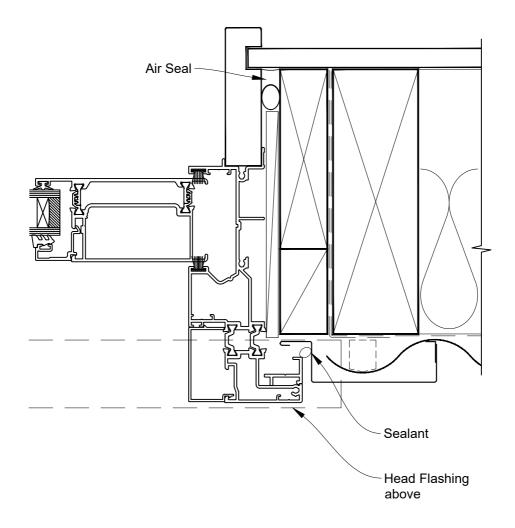






INSTALLATION DETAIL - RESIDENTIAL THERMAL HEART SLIDING WINDOW ON BOARD & BATTEN DIRECT FIXED CLADDING

Date: 01.04.22 Scale: 1:2 CAD Ref.: TRSWPM-DJ







INSTALLATION DETAIL - RESIDENTIAL THERMAL HEART SLIDING WINDOW ON BOARD & BATTEN DIRECT FIXED CLADDING

Date: 01.04.22 Scale: 1:2 CAD Ref.: TRSWPM-DS

