

## INSTALLATION DETAIL - 56mm METRO THERMAL HEART CENTRAFIX SLIDING WINDOW

ON BOARD AND BATTEN

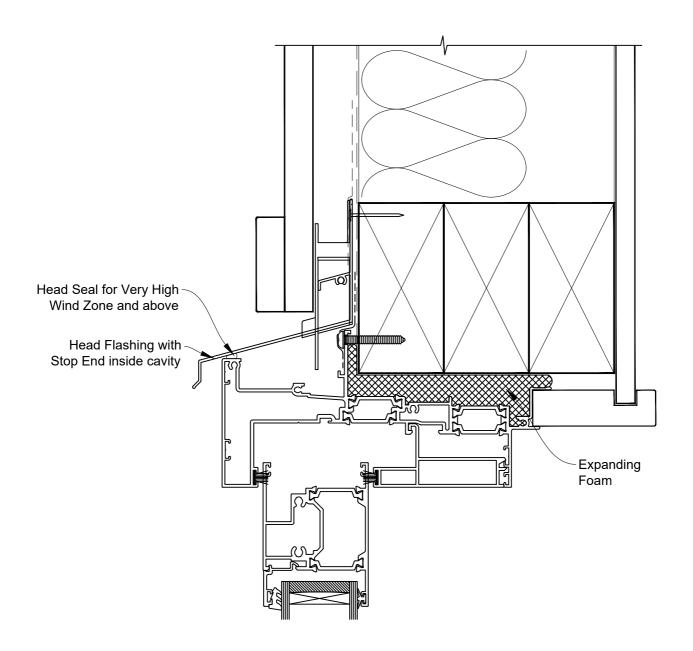
**Date:** 01.09.23

CAD Ref.: CFX56SWBB-CFXH

## The Installation Details must be used in conjunction with the Metro Series ThermalHEART<sup>®</sup> Centrafix™ SYSTEM GUIDE

**Scale:** 1:2

#### **HEAD OPTION 1**





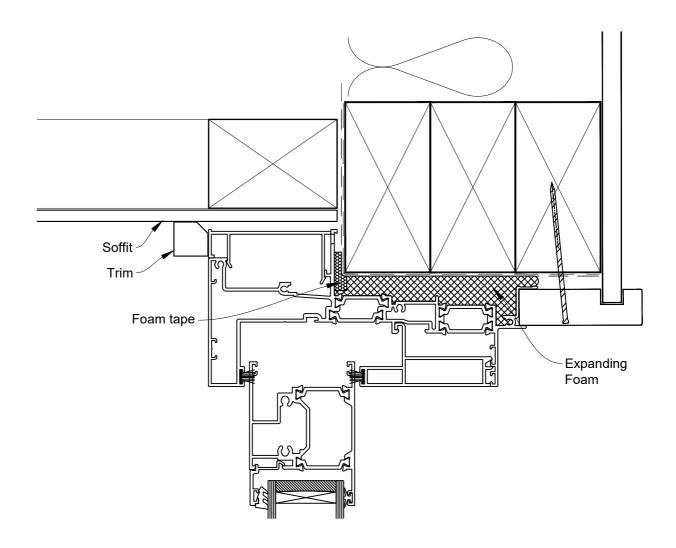


# INSTALLATION DETAIL - 56mm METRO THERMAL HEART CENTRAFIX SLIDING WINDOW ON BOARD AND BATTEN

Date: 01.09.23 Scale: 1:2 CAD Ref.: CFX56SWBB-CFXH2

## The Installation Details must be used in conjunction with the Metro Series ThermalHEART<sup>®</sup> Centrafix™ SYSTEM GUIDE

#### **HEAD OPTION 2**



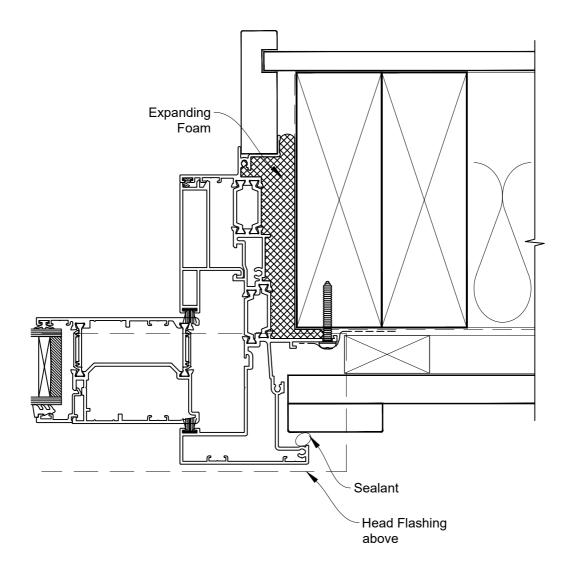




# INSTALLATION DETAIL - 56mm METRO THERMAL HEART CENTRAFIX SLIDING WINDOW ON BOARD AND BATTEN

Date: 01.09.23 Scale: 1:2 CAD Ref.: CFX56SWBB-CFXJ

## The Installation Details must be used in conjunction with the Metro Series ThermalHEART<sup>®</sup> Centrafix™ SYSTEM GUIDE







## INSTALLATION DETAIL - 56mm METRO THERMAL HEART CENTRAFIX SLIDING WINDOW

ON BOARD AND BATTEN

Date: 01.09.23 Scale: 1:2 CAD Ref.: CFX56SWBB-CFXS

## The Installation Details must be used in conjunction with the Metro Series ThermalHEART<sup>®</sup> Centrafix™ SYSTEM GUIDE

